

THE LIGHT AT THE PALM

TARAF

With its exceptional suite of amenities, LUCE shines a light on wellness and community. The exclusive lifestyle amenities have been designed to promote relaxation and healthy living, brightening the life of residents. LUCE is the light that enlivens every moment.

Finishing and materials

Spacious interiors bathed in natural light. With a combination of soft lines and delicate tones, the luminescent interiors of LUCE sparkle from sunrise to sunset. The sophisticated design aesthetic incorporates shades of white, earthy hues, and fine natural materials, to create a polished and serene living environment. LUCE is where every room is filled with natural light.een meticulously crafted to exceed your expectations.

Kitchen and appliances

Equipped kitchen

Furnishing

No

Location description and benefits

Palm Jumeirah is a true marvel of modern engineering that connects the city to the sea and has become Dubai's

most celebrated destination. Positioned on the prestigious East Crescent, LUCE becomes a shining beam of light amongst neighbouring hotels and luxury resorts. LUCE is the new landmark that transforms Palm Jumeirah skyline.

Palm Jumeirah is a luxurious community located on an artificial island that is shaped like a palm tree, with a trunk, fronds, and a crescent-shaped breakwater that surrounds the island.

The community is home to a variety of high-end residential properties, including apartments, villas, and townhouses, as well as some of the most luxurious hotels and resorts in Dubai. The community is known for its stunning views of the Arabian Gulf, its pristine beaches, and its world-class amenities.

In addition to residential properties and hotels, Palm Jumeirah is home to a range of retail and dining options, including the iconic Atlantis, The Palm resort, which features an array of restaurants, bars, and entertainment venues. The island also boasts a range of recreational activities, including water sports, beach clubs, and golf courses.

ELEGANT ARCHITECTURE
STUNNING INTERIORS
ELEVATED LIFESTYLE
ICONIC LOCATION
BRILLIANT DESIGNS











A MAGNIFICENT BUILDING, SHAPED BY GLASS AND LIGHT / LUCE EMBRACES ITS SEAFRONT SETTING.

This sublime building, composed of brilliant glass panels and oriented towards the sea and sunlight, becomes a showcase of captivating design.











stunning INTERIORS









ELEGANT ESSENCE

THE LUSTRE OF EXQUISITE NATURAL MATERIALS, AND INTERIORS BATHED IN NATURAL LIGHT.

With a combination of soft lines and delicate tones, the luminescent interiors of LUCE sparkle from sunrise to sunset.



BRILLIANTLY SPACIOUS APARTMENTS

The sophisticated design aesthetic incorporates shades of white, earthy hues, and fine natural materials, to create a polished and serene, living environment that feels open and bright. Enjoy comfortable everyday moments in a sumptuous home, filled with natural light.













ELEVATED LIFESTYLE









EXCEPTIONAL LIFESTYLE

EXCLUSIVE AMENITIES THAT BRIGHTEN MOODS AND LIFESTYLES.

LUCE shines a light on wellness and community. The exceptional lifestyle amenities of this spectacular property enliven each day.









ENDLESS MOTIVATION

FIRST-CLASS TRAINING EQUIPMENT THAT WILL ENSURE A POST-WORKOUT GLOW.

Find the motivation to work-out in this beautiful private resident's gym, whilst admiring the glorious beach views that stretch out before you.




DISCOVER EDUCATIONAL ACTIVITIES THAT ENTERTAIN AND ENLIGHTEN.


Little faces will light up as they explore an exciting array games in the beautifully decorated children's playroom.





1					2									
		1		L.									1000	
i.	-		100										1	
•		1.00		-	0									
*	*				*					-	-			
6	*	100	0.00	•		585			1					
6.		0)	(8)		*	*	*	1		1				
e		(8)	(#)	×	0		1	1		5	1	*	0.6	
92	×	3									٠	٠	-	
ŝ,				6	۲						263	•	30	
ł,	¥		*	۲			8						28	
6	*	160	*	*			*	•					2	
		(a)						(8)					2	
		:0)					*					×	i.	
ŧ.	÷	4	÷				÷			9			5	
	÷			۲		۲	٠			×	٠	÷	3	
•	٠						۲		٠		۲		8	
•						•			٠					
•									-		•		-	
•		:•)												
•	÷			¥										
		۲			3									
	-	-					-	16						
1	C	3	1	199	2					7	1	P		
			-			2	1	9-	5			1	4	





SOAK UP The Sun

DIRECT BEACH ACCESS BRINGS THE RESORT-STYLE ATMOSPHERE TO YOUR DOOR AND A GLISTENING INFINITY POOL PLACED AT THE HEART OF A LANDSCAPED, BEACHFRONT GARDEN.

Spend your days in this **lush**, **natural setting**, complete with kid's pool, plunge pool, and jacuzzi.

ICONIC LOCATION



POINTS OF INTEREST

1. Sheikh Zayed Rd

3. Burj Al-Arab


2. Dubai Marina

5. Umm Suqeim

7. Al Sufouh Road

4. The Beach

6. Emirates Golf Club



Location



Open location in Google Maps

Google

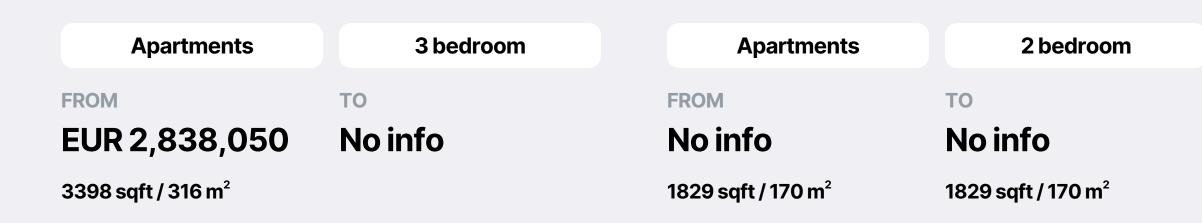
Payment plan

Payment plan	
10% payment	On booking
50% payment	During construction
40% payment	Upon Handover
Condition for the unit resale	30+4%

Typical units and prices









Apartments

FROM

No info

 $2551 \, \text{sqft} / 237 \, \text{m}^2$

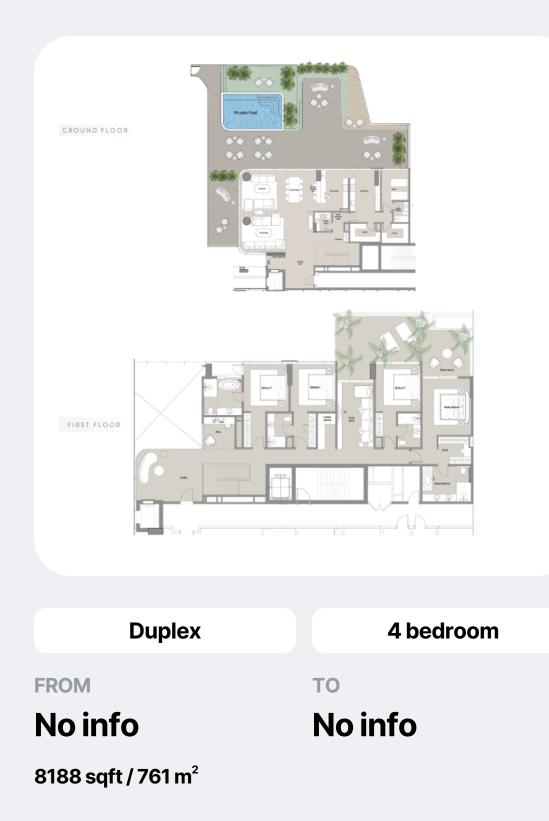
4 bedroom

ТО


No info

 $2551 \, sqft / 237 \, m^2$

Typical units and prices



Do you have any questions? Contact me.



Die Geissens Real Estate

Phone

+97143197575

Email

dubai@die-geissens-realestate.com

Instagram









